RESEARCH ARTICLE

MORPHO-PHYSIOLOGICAL AND GENETIC CHARACTERIZATION OF TRANSPLANTED AMAN RICE VARIETIES UNDER OLD BRAHMAPUTRA FLOOD PLAIN (AEZ-9) IN BANGLADESH

Yesmin MA¹, Salim M¹, Monshi FI², Hasan AK^{1*}, Hannan A³, Islam SS⁴ and Tabassum R⁵

¹Department of Agronomy, Bangladesh Agricultural University, Mymensingh, Bangladesh ²Department of Genetics and Plant Breeding, Sylhet Agricultural University, Sylhet, Bangladesh

³Department of Genetics and Plant Breeding, Bangladesh Agricultural University, Mymensingh, Bangladesh

⁴Department of Agronomy, Hajee Mohammad Danesh Science & Technology University, Dinajpur, Bangladesh

⁵Department of Crop Botany and Tea Production Technology, Sylhet Agricultural University, Sylhet, Bangladesh

Received: 17 January 2022, Accepted: 24 March 2022

ABSTRACT

Rice is a staple food in terms of acreage and production in Bangladesh. The assessment of genetic variability in rice genotypes is essential to identify suitable characters for its further improvement. An experiment was carried out to study the morpho-physiological and genetic characteristics of transplanted *Aman* (one of the important rice growing seasons in Bangladesh) rice cultivars. Ten *Aman* rice varieties were tested as treatments and the experiment was laid out in a Randomized Complete Block Design (RCBD) with three replications. The analysis of morpho-physiological traits in tested rice varieties demonstrated that the higher number of effective tillers per hill, panicle length, grains per panicle and 1000 grain weight was the most yield contributing traits those were influenced to produce higher grain yield. In terms of genetic traits analyses, all the studied traits exhibited high heritability (>60%) except panicle length. And in correlation studies, grain yield showed the significant positive correlation with 1000 seed weight, panicle length, effective tiller number per hill along with biological yield, straw yield and harvest index. Moreover, path coefficient analysis revealed that biological yield and harvest index showed a high and positive direct effect on grain yield. Thus, after studying different traits among ten varieties of Aman rice there after considering the three categories, hybrid varieties performed better followed by HYV compared to traditional rice varieties. And the Dhanigold variety might be recommended as a higher yield producing cultivar along with the economic return.

Keywords: genetic characterization, morpho-physiology, Aman rice, agro ecological zone (AEZ)

INTRODUCTION

Rice (*Oryza sativa* L.), one of the leading predominant food crops, is capable of feeding over half of the global population (USDA, 2020). Asian people are dominated regarding rice production as well as its consumption, amounting almost 90% of the global rice production (Bandumula, 2017). And Asia is the key source of rice genetic diversity to achieve global food security, especially for the

Corresponding author: akhasan@bau.edu.bd

developing countries which are solely depends on it. Globally, rice contributes an average 20% of apparent caloric intake in which Asian people grab almost 30% (Shelley *et al.* 2016). In Bangladesh, rice contributes 95% of food production. And about 74.85% of cropped area of Bangladesh is used for rice production, with annual production of 3.6 million metric tons from 21784038 acres of land (BBS, 2018). Population growth rate in Bangladesh also shows an increasing trend, however, the cultivable land area is restricted due to urbanization and industrialization, imposing a great threat to the food security within the country. The rice production in Bangladesh has to be increased by at least 60% to meet the rice requirement of the increasing population by the year 2030 (Masum, 2019). Since, expansion of lands under rice cultivation is a challenge with the current trends in urbanization, the best possible strategy to meet this ever-increasing demand for the food would be enhancing the yield of rice per unit land area.

Rice is extensively grown in Bangladesh in the three seasons namely, Aus, Aman (broadcasted and transplanted) and Boro which covers total 80% of the total cultivable area of the country (AIS, 2011). Among these cropping seasons transplanted Aman is the most important and occupied about 46% of the rice cultivation land in 2019-2020. Area covered by Aman rice is 55.3 lac hectares and production is about 131.9 lac metric ton (BBS, 2018). To increase the cultivation area as well as production, research should be emphasized regarding morphophysiological and genetic characteristics of Aman rice in which a little information have been reported earlier (Hossain et al. 2010; Shelley et al. 2016). Thus, it is a crucial need to conduct more research work to develop sustainable technologies regarding higher yield production suitable for cultivation in the Aman season of Bangladesh. The existing low yielding traditional varieties of Aman rice have many undesirable characteristics such as long and droopy leaves, weak culms, and taller plant height which make them highly susceptible for lodging (Kabir et al. 2019). But, the improved varieties possess short and stout culms with dark green, thick and erect leaves which are tolerant for lodging (Sarkar, et al. 2016). Therefore, farmers tend to replace the traditional low yielding rice varieties with high yielding improved rice varieties developed by the Bangladesh Rice Research Institute (BRRI) which guarantee 20 to 30% more yield per unit land area (Al Mamun et al. 2021; Kabir et al. 2020).

Variety itself plays an important role for the improvement of a particular crop. And the availability of genetic diversity present in the rice and their effective utilization can helps its further improvement (Tabassum et al. 2020a; Tabassum et al. 2020b). Till to date many researchers have been noted that High Yielding Varieties (HYV) and hybrid rice varieties yielded almost 15-30% more yield over the traditional varieties (Rahman et al. 2019; Hossain et al. 2017). Breeding and adoption of rice varieties with high yield potential and short duration, is a common objective of a rice breeders (Hasan et al. 2008; Sarkar et al. 2021). Therefore, genetic analysis of rice genotypes along with desirable morphological traits would provide important information for further development of rice yield potential.

The land use pattern of Bangladesh is altered by soil physiographic, agro-ecology and climatic factors. Considering these variations, the total land area of Bangladesh has been categorized into thirty agro ecological zones (AEZ). The present study focused on the area under AEZ-9 (Old Brahmaputra flood plain) which comprises the areas of Sherpur, Jamalpur, Tangail, Mymensingh, Netrokona and Kishoreganj districts. To date, the morpho -physiological characteristics of traditional Aman rice cultivars along with their genetic analysis were not studied in detail in these region (Ullah et al. 2016). Therefore, the present study was aimed to characterize the important morpho-physiological characteristics of traditional, HYV and hybrid transplanted Aman rice and to determine the genotypic variance, phenotypic and heritability and genetic advance for yield and vield associated traits of the tested rice varieties.

MATERIALS AND METHODS Experimental materials

The field experiment was conducted at the Agronomy Field of Bangladesh Agricultural University, Mymensingh which is under Old Brahmaputra Floodplain AEZ-9 during Aman season from June to December 2019 to study genetic the morpho-physiological and characterization of ten transplant Aman rice varieties. The ten varieties were comprised of three traditional (Bashiraj, Nizershail, Kalizira), five HYV (Binadhan-7, BR11,

BRRI dhan32, BRRI dhan34 and BRRI dhan49) and two hybrid varieties (Dhanigold and Agrodhan-12). The seeds of hybrid varieties were sourced from Bangladesh Rice Research Institute (BRRI), Gazipur, Bangladesh.

Soil and climate of the experimental site

Geographically, the experimental site is located at 24°25"N latitude and 90°50"E The experimental longitude. field was medium high land with loamy soil having pH value of 6.10. The land was flat, well drained and above the flood level. Soil of the experimental field was more or less neutral in reaction, low in organic matter content and its general fertility level was also low. Soil contained 2.02% organic matter, 0.14% total nitrogen, 3.19 ppm available phosphorus, 4.56 ppm available sulphur and 0.10 ppm exchangeable potassium. And the experimental area is under the sub-tropical climate which is characterized by its heavy rainfall during Kharif season (April to September) and scanty rainfall occurred during Rabi season (October to March). The information in respect of rainfall pattern, sunshine hours, temperature fluctuations, relative humidity during the study period is presented in Table 1.

Experimental design

Single factor experiment was conducted using ten transplanted *Aman* rice varieties which were considered as the treatment in the present study. The experiment was laid out in a Randomized Complete Block Design (RCBD) with three replications. The size of each unit plot was 10 m2 (4.0 m x 2.5 m). The space between individual unit plots was 1 m and 0.5 m, respectively. Recommended fertilization (Urea, TSP, MP, Gypsum, Zinc sulphate and Borax @150, 100, 100, 60, 10 and 10Kg/ha, respectively), irrigation, weeding, pest control, mulching and other management operations were carried out as per the requirement.

Collection of experimental data

Five hills were selected randomly from each experimental plot to record necessary data. An area of 1 meter square was selected in the middle portion of each plot to record the yield of grain and straw. The data on plant height (cm) was measured during the plant growth stages such as 30DAT (davs after transplanting), 45DAT, 60DAT, 75DAT and at the time of harvest. And the data on dry weight per plant (g) was also measured at 30DAT, 45DAT and 60DAT. The number of total tillers, effective tillers and non-effective tillers were counted based on per meter square area of experimental plot. Other yield parameters viz. panicle length (cm), number of grains per panicle and number of sterile spikelets per panicle were collected just before the harvesting time of rice plant. The 1000-grain weight (g), grain yield (initially grain yield was measured kg per plot which was then converted in ton per hectare), straw yield (t ha⁻¹), biological yield (t ha⁻¹) and harvest index (%) were measured after the

Months		ily avera ire (°C)	ge air tem-	Monthly total rainfall	Monthly avg. Rel. humidity	Monthly total sunshine
	Maxi- mum	Mini- mum	Aver- age	(mm)	(%)	(hrs)
June 2019	32.2	26.1	29.2	421.3	84.4	109.9
July 2019	32.5	26.7	29.6	582.9	84.5	120.5
August 2019	33.3	27.3	30.2	116.5	81.6	199.7
September 2019	32.4	26.3	29.3	203.0	84.6	147.9
October 2019	31.2	23.3	27.3	200.9	87.3	164.6
November 2019	30.2	19.5	24.7	2.0	83.4	214.9
December 2019	24.5	13.4	19.2	1.6	82.7	160.8

 Table 1: Recorded weather and climatic condition of the experimental site

Source: Weather Yard, Department of Irrigation and Water Management, Bangladesh Agricultural University

harvesting of rice plant along with proper sun drying of grain and straw. The phenological information such as date of booting, heading, anthesis and physiological maturity of the studied rice cultivars were recorded (Table 2).

Biological yield (t ha⁻¹) was measured using grain yield and straw yield which was calculated using the following formula:

Biological yield = Grain yield (tha^{-1}) + Straw yield (tha^{-1})

Harvest index (%) was calculated using the following formula:

Harvest index (%) = $\frac{\text{Grain yield}}{\text{Biological yield}} \times 100$

Statistical Analysis

The data were analyzed in using R-Studio statistical software (Developed by JJ Allaire which was published by Chapman and Hall/CRC; 2nd edition) and the differences among the treatment means were compared by Duncan's New Multiple Range Test (Gomez and Gomez, 1984) at the 5% significance level.

Estimation of Genetic Parameters

Estimation of genotypic and phenotypic variances

Genotypic and phenotypic variance was estimated according to the formula given by Johnson *et al.* (1995).

Genotypic variance,
$$\sigma_g^2 = \frac{\text{GMS} - \text{EMS}}{\text{r}}$$

Where, GMS= Genotypic mean square EMS= Error mean square r= Number of replication

Phenotypic variance, $\sigma^2 p = \sigma^2 g + EMS$ Where, $\sigma^2 g = Genotypic variance$ EMS= Error mean square

Estimation of heritability

Heritability in broad sense (h^2b) was estimated according to the formula suggested by Johnson *et al.* (1995).

Heritability,
$$h^2 = \frac{\sigma^2 g}{\sigma^2 p} \times 100$$

Where,

 $\sigma^2 g$ = Genotypic variance $\sigma^2 p$ =Phenotypic variance

Estimation of genetic advance

Estimation of genetic advance was done following formula given by Johnson *et al.* (1995).

Genetic advance, $GA = h^2_b$.K. σ_p

Where,

 $h^{2}{}_{b}$ = Heritability K= Selection differential, the value of which is 2.06 at 5% selection intensity σ_{p} = Phenotypic standard deviation

Table 2: Phenology of transplant Aman rice varieties used in the experiment

Treatments/ Variety	Booting DAT	Heading DAT	Anthesis DAT	Physiological maturity DAT
Naizershail	72	74	79	127
Bashiraj	83	86	91	132
Kalizira	74	76	80	128
Binadhan-7	52	56	62	92
BR11	82	84	90	130
BRRI dhan32	58	61	66	115
BRRI dhan34	55	57	62	112
BRRI dhan49	69	71	77	106
Agrodhan-12	61	63	69	102
Dhanigold	60	62	67	101

RESULTS AND DISCUSSION Morpho-physiological characters

Plant height

Plant height exhibited a remarkable variation among the tested rice varieties (Figure 1). The plant height was measured at five times of the plant growth stages (30DAT, 45DAT, 60DAT, 75DAT and at harvest) in which all the cultivars grown rapidly upto 60DAT. Because rice plants grow quickly at the early stage of their vegetative phase, before reaching to their booting and heading stages. The results of plant height demonstrated that the traditional Aman rice varieties produced the tallest plants compared to the other high yielding varieties (HYV) and hybrid rice varieties due to the presence of long internode. A longer plant height were reported in the conventional rice cultivars than the HYV because of having longer internodes (Islam et al. 2019), which also can contribute to enhance the straw yield (Howlader et al., 2017).

Number of effective, non-effective and total tillers per hill

To some extent, yield potential of rice cultivars depend on the tillering capacity. In this study, there was a significant difference noticed among effective tillers per hill among the studied varieties (Table 3). Results showed that the highest number of effective tillers was observed in the hybrid varieties while the lowest number of effective tillers was observed in the traditional varieties of rice. Generally rice plants having more tillers exhibit a higher inconsistency can in mobilizing assimilates and nutrients among tillers (Dubey et al. 2018), resulting in variations in grain development and yield (Wang et al. 2016). Moreover, number of non -effective tillers was significantly influenced by different varieties of transplant Aman rice varieties (Table 3). Results showed that the highest number of non-effective tillers was observed in the traditional Aman rice varieties rather than HYV and hybrids varieties. It has also been demonstrated that either excessive or insufficient tillering is unfavourable for high yield (Dubey et al. 2018).

Total tiller production was affected markedly by the variety and showed significant variation on number of total tillers per hill (Table 3). Results showed that the highest number of total tillers was found in the hybrid varieties, closely similar to that of traditional one. The present results of this study showed that there was noticeable variation of the tiller productivity and survival characteristics, which was influenced the grain yield among the studied rice varieties. Tillering ability is

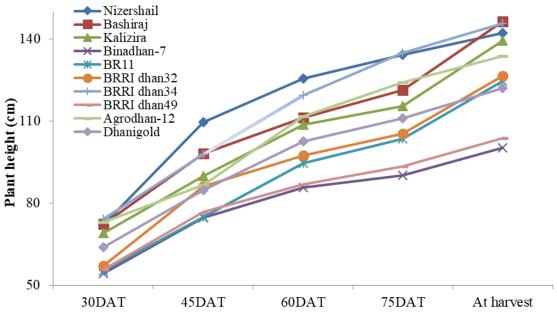


Figure 1: Varietal differences of plant height among the transplanted Aman rice

one of the most important traits of rice plant, since it can have a significant influence on production of panicles (Murthy *et al.* 2014), which in turn is highly correlated with grain yield (Jisan *et al.* 2014).

Dry weight per plant

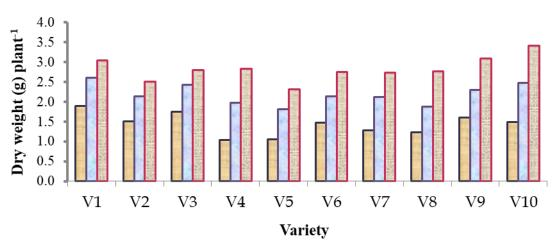
Dry matter production increased with age of rice plants and remarkable variations were observed in terms of dry weight per plant at growth stages influenced different by different rice varieties (Figure 2). Results illustrated that the highest dry weight per plant was obtained in the hybrid varieties which was closely followed by traditional Aman rice varieties. Hybrid varieties exhibited a wide range of variation in number of tillers and plant height which may have higher contributed towards biomass accumulation. Paul et al. (2021) reported the dry matter per hill may increase total progressively with the advancement of time due to application of nitrogen and potassium fertilization from tillering to physiological maturity stage. Hannan et al. (2020a) also demonstrated that the dry matter production per plant depends on tillering capacity of the rice cultivar.

Panicle length

Panicle length exhibited remarkable variation in the different tested rice varieties (Table 3). It was recorded that Dhanigold gave the highest (23.58 cm) panicle length which was statistically similar to BRRI dhan32 and the lowest (20.44 cm) panicle length was found in the variety Bashiraj which was significantly differed from the rest of the varieties. In general, the longest panicle was observed both in hybrid and HYV varieties compare to their traditional rice varieties. Panicle length showed the greatest variation over the number of tillers among all yield components (Roy et al. 2015) indicating that more tillers bring obvious negative impact on grain number per panicle, leading to reduced panicle weight as increased competition for growth the requirements among tillers. This result is consistent with the result of Hossain et al. (2016) who reported that panicle length was significantly varied among rice varieties.

Number of grain per panicle

The performance of variety was statistically significant in respect of number of grains per panicle (Table 3). It was recorded that Kalizira gave the highest number of grain per panicle (130.87) which was significantly differed from the rest of the varieties and the lowest number of grain (91.07) was found in the variety BR11. Among the three categories of *Aman* rice, hybrid varieties comparatively produced the higher number of grains per panicle. Hossain *et al.* (2017) agreed with the present results in which they found moderate



■30DAT ■45DAT ■60DAT

Figure 2: Effect of variety on the dry weight (g) plant⁻¹ **of transplant** *Aman* **rice** Here, $V_1 = Nizershail$, $V_2 = Bashiraj$, $V_3 = Kalizira$, $V_4 = Binadhan-7$, $V_5 = BR11$, $V_6 = BRRI$ dhan32, $V_7 = BRRI$ dhan34, $V_8 = BRRI$ dhan49, $V_9 = Agrodhan-12$, $V_{10} = Dhanigold$

Variety	No. of total tillers hill ⁻¹	No. of effec- tive tillers hill ⁻¹	No. of non- effec- tive tillers hill ⁻¹	Panicle length (cm)	No. of grains panicle -1	No. of sterile spike- lets pani- cle ⁻¹	1000 grain weight (g)	Biologi- cal yield (t ha ⁻¹)	Harvest index (%)
Nizershail	9.70 ^{cd}	7.47 ^d	2.23 ^{ab}	20.77 ^{bc}	96.56 ^e	22.28 ^a	16.27cd	7.08c	33.51d
Bashiraj	10.14 ^{ed}	8.59^{b}	1.55°	20.44 ^c	114.61 [°]	19.06 ^{ab}	19.05bc	8.90bc	37.18c
Kalizira	10.04^{bc}	7.56 ^d	2.47^{a}	21.36 ^{a-c}	130.87 ^a	17.53 ^{bc}	21.57ab	9.13bc	38.59c
Binadhan-7	9.43 ^{cd}	7.81 ^{cd}	1.61 ^{bc}	23.32 ^{ab}	102.90 ^d	14.91 ^{cd}	23.01a	10.34a-c	45.66ab
BR11	9.92 ^{cd}	8.50^{b}	1.42 ^c	21.24 ^{a-c}	91.07^{f}	17.23 ^{bc}	23.33a	11.92ab	47.23ab
BRRI dhan32	9.69 ^{cd}	8.25 ^{bc}	1.44 ^c	23.52 ^a	126.32 ^b	17.58 ^{bc}	23.60a	9.89bc	45.63ab
BRRI dhan34	9.21 ^d	7.65 ^d	1.56 ^c	22.12 ^{a-c}	124.99 ^b	17.31 ^{bc}	14.81d	7.79c	45.39b
BRRI dhan49	10.32^{bc}	7.67 ^d	2.65 ^a	21.90 ^{a-c}	125.35 ^b	15.38 ^{cd}	17.96cd	10.04bc	47.58ab
Agrodhan-12	10.91 ^{ab}	9.49 ^a	1.42 ^c	21.86 ^{a-c}	123.31 ^b	14.21 ^{cd}	22.14ab	12.19ab	47.60ab
Dhanigold	11.63 ^a	10.01 ^a	1.61b ^c	23.58 ^a	124.00 ^b	13.36 ^d	23.98a	13.72a	47.92a
Sx	0.17	0.22	0.16	0.35	4.88	0.81	1.09	0.57	1.76
Level of sig.	**	**	**	**	**	**	**	**	**
CV (%)	8.73	12.78	10.36	8.59	1.63	11.20	9.19	8.73	4.33

 Table 3. Morpho-physiological characteristics of transplant Aman rice varieties

Means with the same letters within the same column do not differ significantly. **= Significant at 1% level of probability

number of grains per panicle with high genetic advance in percent of mean during working with developed hybrid rice genotypes. Rahman *et al.* (2019) also completely supported the findings of the present experiment while working with hybrid rice variety for seed production.

Number of sterile spikelets per panicle

Among the undesirable traits unfilled grain per panicle was important and different varieties of Aman rice showed significant variation on number of sterile spikelet (Table 3). It was recorded that Nizershail showed the highest number of sterile spikelet (22.28) per panicle which was statistically similar to Bashiraj. Similarly, the lowest number of sterile spikelet (13.36) per panicle was observed in the variety Dhanigold which was significantly differed from the rest of the tested varieties. Among the three types of studied Aman rice, traditional varieties produced the highest number of sterile spikelet per panicle. The growth of the spikelets on their panicle depends on the numbers of vascular bundles in rice tillers. And poor vascularization reduces the supply of assimilates and hormones from the source leaves to the panicle, and thereby, significantly restricting spikelet development (Murthy *et al.* 2014).

1000 grain weight

1000 grain weight was significantly differed among the rice varieties (Table 3). It was noted that BR11 showed the highest 1000 grain weight (23.98 g) which was statistically similar to Dhanigold, BRRI dhan32 and Binadhan-7. And the lowest 1000 grain weight (14.81 g) was observed in the variety BRRI dhan34 which was significantly differed from the rest of the tested varieties. This difference might be due to weight or size of the grain. Taking into account 1000 grain weight among the studied three categories of Aman rice, hybrid varieties produced the higher weight which may be due to the larger grain size when compared with other varieties. Similar results were also observed by Murshida et al. (2017) and Hossain et al. (2017) in which they stated that larger grain size increased the weight of rice grain.

Grain yield

Grain yield was markedly differed among the studied rice varieties (Figure 3). The hybrid

variety Dhanigold showed the highest grain yield (6.57 t ha⁻¹) followed by Agrodhan-12 (5.8 t ha^{-1}) while the lowest grain yield (2.36 t ha⁻¹) was found in the traditional variety Nizershail. Among three categories, hybrid varieties produced the highest grain yield traditional varieties whereas vielded lowest yield. comparatively the These differences happened maybe due to the number of effective tiller per hill, panicle length, grains per panicle and 1000 grain weight. Huang and Yan (2016) reported that generally the yield of hybrid rice varieties is 10%-15% more than the improved inbred varieties. The present results on grain yield were also corroborated with the findings of Murshida et al. (2017) and Hossain et al. (2017) in which they stated that the genotype which ceased tiller emergence at an early stage, increased the partition of newly gained assimilates to the existing tillers, contributing towards higher yields.

Straw yield

Significant variation was observed in the different varieties of *Aman* rice on straw yield (Figure 3). Among three categories, hybrid varieties produced better straw yield compared to both traditional and hybrid rice

varieties. It was recorded that Dhanigold showed the highest straw yield (7.14 t ha⁻¹) which was significantly differed from the rest of the varieties. The obtained differences were obtained due to plant height, number of effective tillers of respective variety. The vegetative growth period was longer in some transplanted rice varieties, leading to a higher accumulation of biomass, causing greater straw yield (Sarkar *et al.* 2021).

Biological yield

Different varieties of Aman rice showed significant variation on biological vield (Table 3). The result demonstrated that Dhanigold produced the highest biological yield (13.72 t ha⁻¹) which was statistically similar to Agrodhan-12 (12.19 t ha⁻¹) and BR11 (11.92 t ha⁻¹). Considering three categories of rice, hybrid varieties produced the highest biological yield compared to traditional and HYV rice varieties. This result showed conformity with the findings of Hossain et al. (2017) and Sarkar et al. (2021) who reported that hybrid rice varieties produced more biological yield than local cultivars.

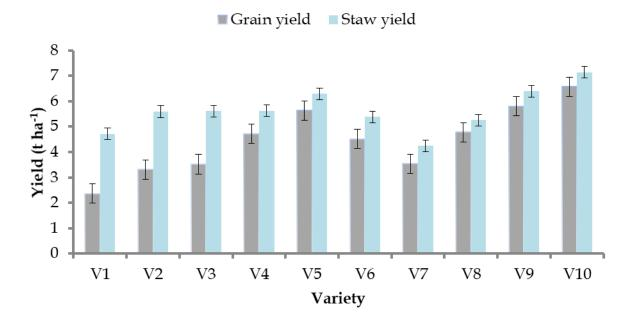


Figure 3. Effect of variety on the yield of transplant *Aman* **rice** Here, V₁= Nizershail, V₂= Bashiraj, V₃= Kalizira, V₄= Binadhan-7, V₅= BR 11, V₆= BRRI dhan32, V₇= BRRI dhan34, V₈= BRRI dhan49, V₉= Agrodhan-12, V₁₀= Dhanigold

Harvest index (%)

Harvest index (HI) differed considerably among the traditional, HYV and hybrid rice varieties (Table 3). Result demonstrated that the Danigold produced the highest harvest index (47.92%) which was closely followed by Agrodhan-12 (47.60%), BRRI dhan49 (47.58%), and BR11 (47.23%). According to the three categories of studied Aman rice, traditional rice varieties yielded the lowest harvest index rather than HYV and hybrid varieties. Harvest index varied may be due to the similarity in morphological aspects of vegetative growth among the studied Aman rice cultivars such as time to initiate heading and duration of the grain heading, for example, biomass accumulation in the form of stem biomass increase at heading and decline during grain filling which may have finally affected the final yield (Roy et al. 2015; Shew et al. 2019). The differences of harvest index also reported by Sarkar et al. (2021) in which they illustrated that the highest grain yield of rice have contributed to the higher harvest index.

Estimation of genetic characters

The estimation of different genetic characters of *Aman* rice genotypes are shown in the Table 4. In this study, phenotypic coefficient of variation (PCV) and genotypic coefficient of variation (GCV) showed higher values (20%) for plant height, moderate values (10-20%) for number of effective tiller per hill, number of non-effective tiller per hill and harvest index and low values (<5%) for the other studied traits (Table 4). This result suggested that the possibility of yield improvement through selection of these traits is highly desirable (Abebe et al. 2017). The magnitude of PCV ranged from 1.00 % (panicle length) to 28.99% (plant height), while the magnitude of GCV ranged from 0.75% in panicle length to 28.81% in plant height. The result is corroborated the findings of Hannan et al. (2020b).

In this study, broad-sense heritability ranged from 57.06% (panicle length) to 100% (grain yield), while corresponding values of genetic advance ranged from 1.17% (panicle length) to 58.99% (plant height) (Table 4). All the studied traits exhibited high heritability (>60%) except panicle length. Most of the heritability showed high traits which illustrated that these were less influenced by the environment and thus help in effective selection of these traits and suggested the opportunity for genetic improvement. Majority of the traits including panicle length, sterile spikelets per panicle, 1000 seed weight, grain yield, straw yield and biological yield displayed low genetic advance (0-10%). This result indicated that non-additive gene action, thus selection should be practiced with care (Iqbal et al. 2018). High heritability (>60%) with high genetic advance (>20%) was assessed for plant height, number of effective tiller per hill, and harvest index (Table 4). Traits with high heritability and genetic advance were mostly governed by additive gene effects, so direct selection of these traits depending on phenotypic expression would be effective because of gathering higher additive genes results in further improvement (Akter et al. 2019; Edukondalu et al. 2017).

Correlation analysis

A correlation analysis was executed to reveal the association among the morphological traits. Grain yield showed significant positive correlation with biological yield (r= 0.97), straw yield (r = 0.88), harvest index (r = 0.84), 1000 seed weight (r= 0.66), panicle length (r=0.46) and number of effective tiller per hill (r= 0.46) but displayed significant negative correlation with sterile spikelets per panicle (r=-0.78), plant height (r=-0.62) and number of non-effective tiller per hill (r = -0.37) (Table 5). Correlation coefficients give apparent relationship between two or more parameters. Association analysis measures the interrelationship between various characters and also finds the component traits which can be selected to improve yield. The results of this experiment showed some similarities with the previous findings of Edukondalu et al. (2017) and Kalyan et al. (2017) stated that grain yield is positively correlated with total tiller number, panicle length and grain weight.

Path coefficient analysis

Path coefficient analysis partitions the correlation coefficient into direct and indirect

Traits	PCV	GCV	$\sigma^2 g$	h ² b	GA	GA (%)	
PH	28.99	28.81	292.12	295.70	98.79	34.99	58.99
TT/hill	6.51	5.90	0.48	0.58	82.21	1.29	11.02
ET/hill	10.51	10.28	0.74	0.77	95.69	1.73	20.72
NET/hill	11.34	10.19	0.20	0.25	80.78	0.83	18.87
PL	1.00	0.75	1.02	1.79	57.06	1.57	1.17
G/P	8.91	8.84	197.52	200.48	98.52	28.74	18.07
SS/P	3.25	3.03	6.43	7.41	86.80	4.87	5.82
1000 SW	5.88	5.31	10.20	12.48	81.69	5.95	9.89
GY	3.05	3.05	1.70	1.70	100.00	2.68	6.28
SY	1.95	1.86	0.67	0.73	91.23	1.61	3.66
BY	3.91	3.88	4.16	4.24	98.26	4.17	7.92
HI	11.08	10.65	26.32	28.47	92.44	10.16	21.09

 Table 4: Estimation of different genetic characters for various morpho-physiological traits of studied transplant Aman rice

GCV= Genotypic coefficient of variance, PCV= Ghenotypic coefficient of variance, $\sigma^2 g$ = Genetic var

effect and hence provide the clear picture about whether the association of a character with grain yield is because of direct effect or because of indirect effect through other component traits and hence useful in indirect selection. Path analysis revealed that biological yield, harvest index, straw yield, total tiller per hill, plant height, panicle length and number of non-effective tiller per hill exhibited positive direct effect on grain yield (Table 6). Among them, biological yield (0.565) and harvest index (0.507) had the highest positive direct effect in grain yield. This indicated that, an increase of number of effective tillers, panicle length and 1000 grain weight, the grain yield has been increased the other parameters even if remain unchanged. Similar result was found for biological yield and harvest index in rice genotypes (Iqbal et al. 2018, Kalyan et al. 2017). Therefore, these traits of biological yield and harvest index could be used as selection criteria for improving rice grain yield. Maximum and positive indirect effect was exhibited by straw yield through biological yield (0.520) followed by 1000 seed weight through biological yield (0.401)

(Table 6). The residual effect of the present study was 0.001, indicating that about 99% variability in grain yield might be contributed by these eleven yield contributing traits studied in the path analysis. This result gave an impression that some other minor characters than those involved in the present study also contributed to the variability of grain yield.

CONCLUSION

The analysis of morpho-physiological traits in tested rice varieties illustrated that grain yield increased with the number of effective tillers per hill, panicle length, grains per panicle and 1000 grain weight. Genetic analysis results through correlation studies indicated that grain yield had significant positive correlation with biological yield, harvest index, 1000 grain weight, panicle length and number of effective tiller per hill. Moreover, path analysis revealed that biological yield, harvest index, straw yield, total tiller per hill, plant height, panicle length and number of noneffective tiller per hill exhibited positive direct effect on grain yield. Therefore, to get an economic yield, among the studied ten

1 * -0.35 1 -0.04 -0.46* 0.11 -0.78** 0.02 -0.54**		SS/P	1000 SW	GY	SY	BY	IH
$\begin{array}{cccccccccccccccccccccccccccccccccccc$							
$\begin{array}{cccccccccccccccccccccccccccccccccccc$							
$\begin{array}{cccccccccccccccccccccccccccccccccccc$							
$\begin{array}{cccccccccccccccccccccccccccccccccccc$							
$\begin{array}{cccccccccccccccccccccccccccccccccccc$	1						
0.60** -0.01 -0.07 0.19 -0.55** -0.35 1 -0.55** 0.18 0.26 -0.29 0.42* -0.04 -0.46* -0.62** 0.36 0.46* -0.37* 0.46* 0.11 -0.78** -0.40* 0.49** 0.56** -0.31 0.27 0.02 -0.54** -0.56** 0.43* 0.57** -0.36* 0.40* 0.08 -0.77**	0.25 1						
-0.55** 0.18 0.26 -0.29 0.42* -0.04 -0.46* -0.65** 0.36 0.46* -0.37* 0.46* 0.11 -0.78** -0.61* 0.49** 0.56** -0.31 0.27 0.02 -0.54** -0.40* 0.49** 0.57** -0.36 0.40* 0.78**		-					
-0.62** 0.36 0.46* -0.37* 0.46* 0.11 -0.78** -0.40* 0.49** 0.56** -0.31 0.27 0.02 -0.54** -0.56** 0.43* 0.57** -0.36* 0.40* 0.08 -0.77**			1				
-0.40* 0.49** 0.56** -0.31 0.27 0.02 -0.54** -0.56** 0.43* 0.57** -0.36* 0.40* 0.08 -0.77**	-	-0.78**	0.66^{**}	1			
U 20 20 20 20 20 20 20 20 20 20 20 20 20	•	-0.54**	0.70^{**}	0.80^{**}	1		
	0.40^{*} 0.08	-0.72**	0.71^{**}	0.97^{**}	0.93^{**}	1	
HI -0.64** 0.13 0.23 -0.32 0.50** 0.22 -0.76**		-0.76**	0.42*	0.84^{**}	0.36^{*}	0.69**	1

varieties of transplant Aman rice. Dhanigold variety can be recommended. Further, extensive research with more parameters of rice plant is suggested to have more information. More experiments are required with the varieties of the present study at different locations of Bangladesh for final recommendation.

AUTHOR CONTRIBUTION

MAY, MS, FIM and AKH conducted the experiment and prepared the draft manuscript. MAY, MS, FIM and AKH conceptualized and designed the study and reviewed the manuscript. All authors assisted the design of experiment and the preparation of the manuscript.

ACKNOWLEDGMENTS

Authors thanks to the faculty members of the Department of Agronomy, Bangladesh Agricultural University, Mymensingh, Bangladesh for providing technical support, implementation and collecting the data from the trials presented.

REFERENCES

weight (g), GY= Grain yield (t/ha), SY= Straw yield (tha⁻¹), BY= Biological yield, HI= Harvest index (%).

- Abebe T, Alamerew S, Tulu L 2017 Genetic variability, heritability and genetic advance for yield and its related traits in rainfed lowland rice (Oryza sativa L.) genotypes at Fogera and Pawe, Ethiopia. Advances in crop Science and Technology 5: 272.
- AIS (Agricultural Information Service) 2011 Krishi Dairy. Agriculture Information Service, Khamarbari, Farmgate, Dhaka. p. 10-15.
- Akter A, Hasan MJ, Latif MA 2019 Genetic variability, heritability, correlation and path coefficient studies for yield and yield components of some promising hybrids. rice Bangladeshi Journal of Journal 23(2): 27-34.
- Al Mamun, Nihad MA, Sarkar SAI, Aziz MAR, Oayum MA, Ahmed MA 2021 Growth and trend analysis of area, production and yield of

82														\sim	
	IH	-0.325	0.066	0.117	-0.162	0.254	0.112	-0.385	0.213	0.183	0.350	0.507	0.84^{**}	rice: A scenario of ri rice: A scenario of ri in Bangladesh. PLos (12): e0261128. Bandumula N 2017 Rice pro	5 ONE 16
	BΥ	-0.316	0.243	0.294	-0.203	0.226	0.045	-0.407	0.401	0.520	0.565	0.390	0.97**	Asia: Key to glo security. The Proceed National Academy of	bal food ings of the
	λS	-0.092	0.113	0.129	-0.071	0.062	0.005	-0.124	0.161	0.230	0.212	0.083	0.80^{**}	India,SectionB:India,SectionB:SciencesDOI10.100100017-0867-7.DDSIndiaDDSDDS	Biological 07/s40011-
	GΥ												0.17	BBS (Bangladesh Bureau of 2018 Forty fiv Agriculture Statistics Crops (Aus, Amon, I	e years of Major
indirect effects of yield components on grain yield	1000 SW	0.015	-0.005	-0.007	0.008	-0.011	0.001	0.012	-0.027	-0.019	-0.019	-0.011	0.66^{**}	Lendrice: A scenario of ri in Bangladesh. PLoS (12): e0261128.Hillin Bangladesh. PLoS (12): e0261128.Bandumula N 2017 Rice pro Asia: Key to glo security. The Proceed National Academy of India, Section B: Sciences DOI 10.100 017-0867-7.BBS (Bangladesh Bureau of 2018 Forty fiv Agriculture Statistics Crops (Aus, Amon, I Potato & Wheat). H Bureau of Statistics Government of the Republic of BangladeHill Dubey AN, Verma S, Go Devedee AK 2018 temperature on differ stages and physiologi	Division, People's sh. p. 22. swami SP,
onents on	SS/P	0.056	-0.001	-0.007	0.018	-0.052	-0.033	0.094	-0.043	-0.051	-0.068	-0.072	-0.78**	Devedee AK 2018 temperature on differ stages and physiologi of rice crop- a review	ent growth cal process
eld comp	G/P	-0.001	-0.007	-0.004	-0.006	-0.009	-0.035	0.012	0.001	-0.001	-0.003	-0.008	0.11	Image: Second stateof rice crop- a review of Environment, Pha and Life Sciences 7Image: Second state136.Image: Second state136.Image: Second stateEdukondalu B, Reddy VR, Soundharya B 2017	rmacology (11): 129-
fects of yi	ΡL	-0.021	0.011	0.014	-0.012	0.048	0.012	-0.026	0.020	0.013	0.019	0.024	0.46^{*}	Edukondalu B, Reddy VR, Soundharya B 2017 variability, h correlation and path a	Studies on neritability, nalysis for
	NET/hill	-0.002	0.000	-0.004	0.013	-0.003	0.002	0.002	-0.004	-0.004	-0.005	-0.004	-0.37*	Image: Statistical procedulationOff rice crop- a review of Environment, Pha and Life Sciences 7136.136.136.Edukondalu B, Reddy VR, Soundharya B 2017136.Edukondalu B, Reddy VR, Soundharya B 2017136.Soundharya B 2017136.Variability, H136.Soundharya B 2017136.Variability, H136.Soundharya B 2017136.Variability, H136.Soundharya B 2017136.Variability, H136.Soundharya B 2017137.Variability, H138.Soundharya B 2017139.Variability, H139.Soundharya B 2017139.Variability, H139.Soundharya B 2017139.Variability, H139.Soundharya B 2017139.Variability, H139.Statistical procedu139.Statistical procedu	ternational crobiology
direct an	ET/hill	0.002	-0.162	-0.171	0.056	-0.050	-0.020	0.012	-0.044	-0.096	-0.089	-0.039	0.46^{*}	Gomez KA, Gomez A H = Harie Guez KA, Gomez A H = Harie Guez A agricultural research John Wiley and s	. 2" end,
t showing	TT/hill	-0.005	0.105	0.100	-0.001	0.024	0.020	-0.001	0.019	0.052	0.045	0.014	0.36	Hannan A, Mukidul I, Muk Hannan A, Mukidul I, Muk Hoque M 2020a genetic evaluation	nammad S,
coefficien	Hd	0.068	-0.003	-0.001	-0.009	-0.029	0.001	0.041	-0.038	-0.027	-0.038	-0.044	-0.62**	Journal of Current Mi Journal of Current Mi and Applied Science 2369-2376. Gomez KA, Gomez A Statistical procedu agricultural research John Wiley and s York. Hannan A, Mukidul I, Muh Hoque M 2020a genetic evaluation genotypes (<i>Oryza</i>) including some var advanced lines based and its attributes. Jou Bangladesh A University 18(4): 923 Hannan A, Rana MR, He Sagor GH 2020b	sativa L.) ieties and d on yield
Table 6: Path coefficient showing direct and	Character	Hd	TT/hill	ET/hill	NET/hill	PL	G/P	SS/P	1000 SW	SY	ВҮ	IH	Correlation	 yield, yield attributed (Oryza sativa L.). In Journal of Current Mi and Applied Sciene 2369-2376. Gomez KA, Gomez A Statistical procedu agricultural research John Wiley and s York. Hannan A, Mukidul I, Muh Hoque M 2020a genetic evaluation genotypes (Oryza advanced lines based and its attributes. Jour Bangladesh A University 18(4): 923 Hannan A, Rana MR, He Sagor GH 2020b variability, character 	agricultural -933. oque MN, Genetic

YESMIN MA ET AL. AMAN RICE VARIETIES, OLD BRAHMAPUTRA FLOOD PLAIN, BANGLADESH

82

and divergence analysis for agromorphological traits of local rice (*Oryza sativa* L.) germplasm in Bangladesh. Journal of the Bangladesh Agricultural University 18 (2): 289-299.

- Hasan MM, Sarker AU, Monshi FI, Bashar MA 2008 Effect of planting method and variety on yield of transplant *Aman* rice. Bangladesh Journal of Crop Science 19(2): 209-215.
- Hossain MS, Monshi FI, Tabassum R 2017 Assessment of genetic variability of some exotic hybrid varieties of rice (*Oryza sativa*) in Bangladesh. Journal of Plant Sciences 12(1): 22-29.
- Hossain MS, Sarkar AR, Ahmed M 2016 Performance of separated tillers of transplant *Aman* rice at various management practices. Bangladesh Journal Agriculture Study 30(1): 1-7.
- Hossain MS, Monshi FI, Kamal AMA, Miah MF 2010 Grain yield and protein content of transplant *aman* rice as influenced by variety and rate of nitrogen. Journal of Agroforestry and Environment 3(2): 235-238.
- Howlader MHK, Rasel M, Ahmed MS, Hasan MM, Banu LA 2017 Growth and yield performance of local T *Aman* genotypes in southern region of Bangladesh. Progressive Agriculture 28 (2): 109-113.
- Huang BH, Yan ZB 2016 Performance of 32 hybrid rice varieties at pine bluff of Arkansas. American Journal of Plant Sciences 7:2239-2247. http:// dx.doi.org/10.4236/ajps.2016.7151-97
- Islam A, Akhter N, Rahman MS, Rahman MM 2019 Evaluation of conventional cultivars and hybrid rice varieties by their morpho-physiological performance during *Aman* season. Annual Research and Review in Biology 34(6): 1-8.
- Iqbal T, Hussain I, Ahmad N, Nauman M, Ali M 2018 Genetic variability, correlation and cluster analysis in elite lines of rice. Journal of Scientific Agriculture 2:14-22.
- Jisan M, Paul SK, Salim M 2014 Yield performance of some transplant *Aman*

rice varieties as influenced by different levels of nitrogen. Journal of Bangladesh Agricultural University 12 (2): 321-324.

- Johnson HW, Robinson HF, Comstock RE 1995 Estimates of genetic and environmental variability in soybeans. Agronomy Journal 47(7): 314-318.
- Kabir MJ, Islam MA, Rahman MC, Rahaman MS, Kabir MS, Siddiqu MAB 2019 Diffusion of wet season (T. *Aman*) rice cultivars under changed environment in northwest Bangladesh. Bangladesh Rice Journal 23(1): 81-106.
- Kabir MS, Salam MU, Islam AKMS *et al* 2020 Doubling rice productivity in Bangladesh: A way to achieving SDG2 and moving forward. Bangladesh Rice Journal 24(2): 1-48.
- Kalyan B, Radha KKV, Subba RV 2017 Correlation coefficient analysis for yield and its components in rice (*Oryza* sativa L.) genotypes. International Journal of Current Microbiology and Applied Sciences 6: 2425-2430.
- Masum M 2019 Impact of hybrid rice on Bangladesh. In: 'The Guardian''. P. 56-58.
- Murshida S, Uddin MR, Anwar MP 2017 Effect of variety and water management on the growth and yield of *Boro* rice. Progressive Agriculture 28(1): 26-35.
- Murthy KNK, Shankaranarayana V, Murali K, Jayakumar BV 2014 Effect of different dates of planting on spikelet sterility in rice genotypes (*Oryza sativa* L.). Research Crops 5(2-3): 143-147.
- Paul NC, Paul SK, Salam MA, Paul SC 2021
 Dry matter partitioning, yield and grain protein content of fine aromatic *boro* rice (cv. BRRI dhan50) in response to nitrogen and potassium fertilization. Bangladesh Journal of Botany 50(1): 103-111.
- Rahman MH, Hasan MJ, Bari MA, Haque MA 2019 Comparative study on seed production potentiality of selected rice (*Oryza sativa* L.) hybrid combinations. Bangladesh Rice Journal 23(1): 13-20.
- Roy RK, Majumder RR, Sultana S, Hoque ME, Ali MS 2015 Genetic variability,

84 YESMIN MA ET AL. AMAN RICE VARIETIES, OLD BRAHMAPUTRA FLOOD PLAIN, BANGLADESH

correlation and path coefficient analysis for yield and yield components in transplant *Aman* rice (*Oryza sativa* L.) Bangladesh Journal of Botany 44(4): 529-535.

- Sarkar S, Monshi FI, Uddin MR, Tabassum R, Sarkar MJ, Hasan AK 2021 Sourcesink manipulation influences the grainfilling characteristics associated with the grain weight of rice. Journal of Innovative Agriculture 8(4): 20-29.
- Sarkar SC, Akter M, Islam MR, Haque MM 2016 Performance of five selected hybrid rice varieties in *aman* season. Journal of Plant Sciences 4(4): 72-79.
- Shelley IJ, Takahashi-Nosaka M, Kano-Nakata M, Haque MS, Inukai Y 2016 Rice cultivation in Bangladesh: present scenario, problems, and prospects. Journal of International Cooperation for Agricultural Development 14: 20-29.
- Shew AM, Durand-Morat A, Putman B, Nalley L L, Ghoshd A 2019 Rice intensification in Bangladesh improves economic and environmental welfare. Environmental Science and Policy 95: 46-57.
- Tabassum R, Dosaka T, Ichida H, Morita R, Ding Y, Abe T, Katsube-Tanaka T 2020a Floury endosperm11-2 encodes plastid HSP70-2 involved with the temperature-dependent chalkiness of rice (*Oryza sativa* L.) grains. The Plant Journal 103: 604-616.
- Tabassum R, Dosaka T, Morita R, Ichida H, Ding Y, Abe T, Katsube-Tanaka T 2020b The conditional chalky grain mutant 'flo11-2' of rice (*Oryza sativa* L.) is sensitive to high temperature and useful for studies on chalkiness. Plant Production Science 24(2): 230-243.
- Ullah MJ, Islam MA, Harun-or-Rashid M, Rahman *et al* 2016 Evaluation of indigenous and high yielding rice varieties for growing in tidal floodplain ecosystem of southern Bangladesh. Agriculture, Forestry and Fisheries 5(6): 237-242.
- USDA 2020 Rice Sector at a Glance. https:// www.ers.usda.gov/topics/crops/rice/ rice-s ector-at-a-glance/.

Wang Y, Ren T, Lu J, Ming R, Li P, Hussain S, Cong R, Li X 2016 Heterogeneity in rice tillers yield associated with tillers formation and nitrogen fertilizer. Agronomy Journal 108(4): 1717-1725.