FEB

RELATIONSHIPS BETWEEN GRAIN YIELD AND PHYSIOLOGICAL TRAITS OF DURUM WHEAT VARIETIES UNDER DROUGHT AND HIGH TEMPERATURE STRESS IN MEDITERRANEAN ENVIRONMENTS

Celaleddin Barutcular^{1,*}, Ayman El Sabagh², Mujde Koc¹, Disna Ratnasekera³

¹Department of Field Crops, Faculty of Agriculture, Cukurova University, Turkey ²Department of Agronomy, Faculty of Agriculture, Kafrelsheikh University, Egypt ³Department of Agricultural Biology, Faculty of Agriculture, University of Ruhuna, Sri Lanka

ABSTRACT

Drought and associated high temperatures are the major environmental stresses limiting wheat productivity in Mediterranean region. To evaluate the physiological and yield responses of durum wheat varieties under high temperature and drought stress in Mediterranean region, 15 durum wheat cultivars were grown in two consecutive years (2007-08 and 2008-09). The varieties were grown under two temperature regimes viz. normal temperature (normal sowing time) and high temperature (late sowing time), and/with two water regimes viz. rainfed (RF) and supplement irrigation (SI) conditions. Our results indicated that at rain-fed environment (water stress) caused a significant reduction in physiological parameters and grain yield. Water stress reduced 30.0 and 13.8% grain yield in 2007-08 and 2008-09, respectively. Warm environment (heat stress) caused significant reductions in physiological parameters and grain yield of 54 and 32% in 2007-08 and 2008-09, respectively. Hence, delayed sowing associated with high temperature resulted in an overall decrease in grain yield. Significant differences in grain yield was found among the varieties. Based on the growth traits and economic-yield, the cool irrigated environment is most suitable followed by the environment in cool rain-fed. However, the variety Balcalı-2000 and Fuatbey-2000 achieved the highest yield under cool well-watered conditions and hence best for grown under well-watered cropping systems. Grain yield was strongly correlated with SPAD value in cool environment (RF) while, negative correlation in warm conditions (RF). On the other hand, grain yield was strongly correlated with specific leaf weight (SLW) value in cool environment (RF). A negative correlation between grain yield and flag leaf nitrogen content (FLNC) was observed under warm conditions (RF). A positive and significant correlation between SLW and FLNC was recorded under warm conditions (RF). The ash content (AC) has a positive correlation with FM in cool environment (SI). A positive and significant correlation between FLNC and SPAD under cool (SI) and warm (Rf) conditions. The chlorophyll fluorescence

contributes significantly to yield stability under stressed environments. Positive correlations of chlorophyll with grain yield make it possible to evaluate genotypes with high yield stability and consequently, can be used as a selection criterion to identify the environment stress tolerance of wheat genotypes. Balcali-2000 and Sölen-2002 cultivars are potentially good candidates for producing good yield in the hot and dry climates in Mediterranean conditions.

KEYWORDS:

Chlorophyll fluorescence, grain yield, flag leaf area, SPAD, durum wheat

INTRODUCTION

Wheat represents about 30% of the world's cereal area, with over 220 million ha cultivated worldwide under abiotic stress conditions [1]. Wheat as a strategic crop has a vital role on the national economy of the third world countries and known as a main food crop in abiotic stress prone areas where productivity is very low [2]. To support climate-related decisions such as which varieties to plant and when, how much water is needed for irrigation; monthly, seasonal and decadal climate predictions in case of drought, are needed [3]. The global demand for wheat by the year 2020 is forecasted around 950 million tonnes to meet food requirements imposed by population growth. This target will be achieved only, if global wheat production is increased by 2.5% per annum. This must he achieved under reduced water availability, a scenario of global warming, and evolving pathogen and pest infestations [4].

The greater adaptation of bread wheat relative to other cultivated species has made it one of the most important global food crops cultivated across different environments [5]. In the process of screening wheat genotypes for breeding, grain yield is considered the most important parameter [6]. Drought and high temperature (heat) stress are considered to be the two major environmental factors limiting crop growth and yield [7]. These two stress factors induce many biochemical and physiological changes that influence various cellular and metabolic processes that affect crop yield and quality.

Heat stress, a major abiotic stress induces complex morpho-physiological changes in plants and reduces productivity [8, 9]. In addition, heat stress can reduce carbohydrate production and translocation, as well as increase carbohydrate starvation throughout the periods of high respiration, especially during high night temperature [10]. Carmo-silva *et al.* [11] revealed that stomatal closure during high temperature and limited water availability resulted in increased leaf temperature, especially when ambient temperature increased. This increases in leaf temperature resulted in a heat stress effect on the photosynthetic apparatus. Terminal heat stress is a major abiotic stress influencing yield in wheat [12].

The stay-green trait has been suggested as a beneficial trait to determine heat stress tolerance [12]. Stay-green plants have been used successfully to select for yield and yield stability and revealed as a promising selection criterion in wheat [13]. Different physiological traits such as chlorophyll content; the normalized difference vegetation index have also been associated with stress tolerance [14]. The visual observation of stay-green trait has been associated with maintenance of leaf chlorophyll and photosynthetic capacity [15]. The studies on stay-green trait of wheat genotypes are largely elusive [16], and are yet to be evaluated for their association with stress tolerance in the winter wheat [17]. It was reported that leaf area decreased noticeably with increasing water stress could be attributed to decline in the cell enlargement and more leaf senescence in the plant under water stress [18]. Drought led to substantial impairment of growth related traits of plant in terms of leaf area, shoot fresh and dry weight. Kamara et al. [19] revealed that water deficit imposed at various developmental stages of maize reduced total biomass accumulation. Chlorophyll is one of the major chloroplast components for photosynthesis, and relative chlorophyll content has a positive relationship with photosynthetic rate. The decrease in chlorophyll content under drought stress has been considered a typical symptom of oxidative stress and may be the result of pigment photo-oxidation and chlorophyll degradation. Photosynthetic pigments are important to plants mainly for harvesting light and production of reducing powers [20].

Understanding the physiological basis of water stress tolerance in plants is important to select and breed plants for improving crop water stress tolerance [21]. The research on physiological changes that occur during leaf senescence due to drought stress focused on loss of photosynthetic pigments, degradation of protein, and re-absorption of mineral nutrients [22]. Further, understanding the influence

of heat stress will be critical in evaluating the effect of climate change on crop production. Heat stress affect physiological, growth, development, yield, and quality of crops. Short- and long-term stresses can significantly affects growth and yield, particularly when stresses occur at sensitive stages [7]. However, given the limited knowledge of how the yield and physiological traits respond to water and heat stress, this correlative analysis has not been used as a selection criterion for durum breeding. Therefore, the study was undertaken to determine the effect of heat and water stress on some physiological traits of durum wheat at different growth stages and provide valuable information that can be used for the genetic basis of improvement of wheat to enhance yield under stress conditions.

MATERIALS AND METHODS

Plant material and growing conditions. The field trials were conducted in Cukurova University research area of Turkey ($36^{\circ}59'$ N and $35^{\circ}18'$ E, 20 m above the sea level) during the 2007-08 and 2008-09 growing seasons. Commercially cultivated sixteen spring durum wheat genotypes were used as plant materials (Table 1). The seeds of each genotype was sown at standard seed rate (450 seeds m⁻²) in 8.4 m² plots. Recommended fertilizer rates were applied before sowing (triple super phosphate ($60 \text{ kg P}_2O_5 \text{ ha}^{-1}$, ammonium nitrate in three split doses ($40+80+40 \text{ kg N ha}^{-1}$) at Zadok's growth stages (ZGS) 00, 20 and 30, respectively).

Treatments and field design. Experiments were established as an optimum sowing time (3 December, 2007) and late sowing time (6 March, 2008) in the first year and optimum sowing time (21 October, 2008) and late sowing time (13 March, 2009) in the second year. While the first sowing time represented the conventional sowing date, the second sowing time with growing period was rather drought and high temperature than the previous sowing time. Daily mean temperature and amount of water in the soil during the growing periods were given in Fig. 1 and Fig. 2, respectively. The experiment was set up as a split-split plot design. Sowing times were allocated in main plots, optimum sowing (cool environment) and late sowing (hot environment) and sub plots were irrigation conditions (rain-fed and irrigation) finally sub-sub plot put as a genotypes.

Measurement and calculation of traits. Flag leaf chlorophyll photochemical properties, Fo, the initial (the signal emitted when the PSII reaction centers are open) and Fm, maximum fluorescence were measured.



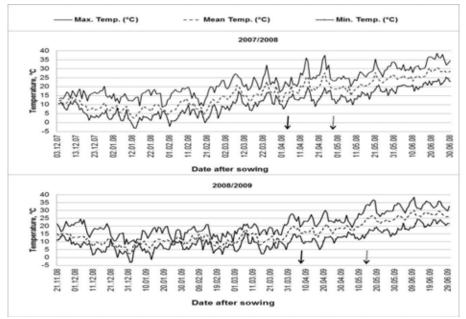


FIGURE 1

Daily temperature during 2007-08 and 2008-09 growing seasons. Solit and dashed arrows indicate anthesis in cool and warm environments.

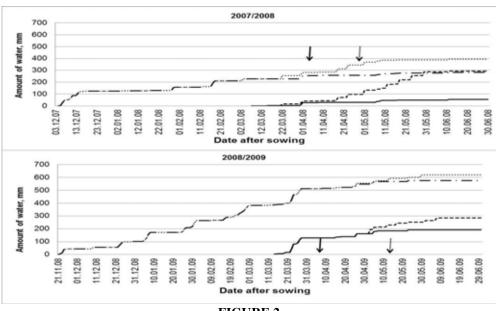


FIGURE 2

Daily precipitation (mm) and irrigation during 2007-08 and 2008-09 growing seasons. Solit and dashed arrows indicate anthesis in cool and hot environments.

The signal emitted when all the PSII reaction centers are closed, and photochemical efficiency expressed as the ratio of variable to maximum chlorophyll fluorescence. Fv/Fm ratio was determined on five individual leaves in each plot with a fluorescence induction monitor (Fim 1500; ADC Bioscientific, Hoddeston, UK) after dark adaptation for 30 min.

Flag leaf total chlorophyll was measured by the SPAD meter (SPAD 502; Minolta Camera Co., Osaka, Japan).

Specific leaf weight was measured base on randomly selected ten plants from each plot, their

flag leaves were separated and their area was calculated with a leaf area meter (model Li-Cor 3100). The leaves were oven dried at 60°C to constant weight and the specific leaf weight (SLW) was expressed as leaf weight per unit of leaf area. Flag leaf nitrogen and ash conten were analyzed according to the approved method of the American Association of Cereal Chemists, Method 46-11.02 and Method 08-01.01, respectively [23]. At harvest, grain yield ha⁻¹ was estimated from square meter from the inner rows per each plot. © by PSP

 TABLE 1

 Genotype name and source of seeds of durum

wheat used in the study								
Cultivars	Seed source (in Turkey)							
Akcakale-2000	GAP International Agricultural Research and Training Center, Diyarbakır							
Altıntoprak-98	GAP International Agricultural Research and Training Center, Diyarbakır							
Amanos-97	Eastern Mediterranean Agricultural Research Institute, Adana, Turkey							
Aydın-93	Gap Agricultural Research Institute, Diyarbakır							
Balcalı-2000	Cukurova University, Adana							
Diyarbakır-81	GAP International Agricultural Research and Training Center, Diyarbakır							
Ege-88	Aegean Agricultural Research Institute, Izmir							
Firat-93	GAP International Agricultural Research and Training Center, Diyarbakır							
Fuatbey-2000	Eastern Mediterranean Agricultural Research Institute, Adana, Turkey							
Gediz-75	Aegean Agricultural Research Institute, Izmir							
Harran-95	GAP International Agricultural Research and Training Center, Diyarbakır							
Salihli-92	Aegean Agricultural Research Institute, Izmir							
Sarıcanak-98	GAP International Agricultural Research and Training Center, Diyarbakır							
Sölen-2002	Aegean Agricultural Research Institute, Izmir							
Tüten-2002	Aegean Agricultural Research Institute, Izmir							

Statistical analysis. Data were analyzed by using 'analysis of variance' with the help of computer package MSTAT-C and the mean differences among the treatments were adjusted with Least Significant Test (LSD, $P \leq 0.05$) [24].

RESULTS AND DISCUSSION

Significant differences were observed for all measured traits. Genotypes and environment contributed for the variation of yield (Table 2). The genotype \times stress interactions showed significant differences among wheat genotypes to various environmental conditions. Our results indicated that at rainfed environment (water stress) and warm environment (heat stress) caused a significant reduction in grain yield for all genotypes. Hence, delayed sowing associated with high temperature resulted in an overall decrease in grain yield. Drought stress reduced grain yield up to 30.0 and 13.8% at the first and the second year, respectively. High temperature stress also declined 54 and 32% grain yield at the growing season of 2007-08 and 2008-09, respectively.

With cool rain-fed environment cultivar Fuatbey-2000 showed the heighest yield while with cool irrigated environment Tüten-2002 and Sarıcanak-98 showed the best yield. On the other hand, under warm rain-fed environment Balcalı-2000 and Sölen-2002 showed the heighest yield while under warm irrigated environment Akcakale-2000 and Balcalı-2000 produced the maximum yield. Based on the growth tratits and yield, the cool irrigated environment is the most suitable environment followed by Fresenius Environmental Bullet



the cool rain-fed environment. It is also observed that the variety Balcalı-2000 and Sölen-2002 performed the best over other tested varieties in respect to important traits under stress environment (water stress and heat stress) in both years. Balcalı-2000 and Fuatbey-2000 genotypes achieved the highest yield under well-watered in both environment conditions.

The differences for showing of plant traits among wheat genotypes under various environmental conditions could be due to the delay of the time of sowing. Their variation could be attributed to grain filling process that is harmfully affected by high temperatures and shortened grains filling periods [25]. Drought stress along with high temperature occur most frequently after heading, during the grain filling period, which remarkably influence the yield of the wheat [26]. Under heat stress, the reduction of wheat yield could be caused by accelerating phase's development, accelerated senescence, increased respiration, reduced photosynthesis and inhibition of starch synthesis in developing kernels [27]. The water deficit stress affects physiological processes in plants [28]. Saleh [29] found that crop productivity decreased under drought stress conditions. Facing plants to drought stress during the grain filling period is known to induce grain abortion and to reduce grain filling capacity, i.e. sink strength adjusts to reduce source capacity [30]. The delay of sowing date may encounter the critical growth impairment with high temperature. At grain filling, grain number was reduced under high temperature conditions [31]. Genetic variability exists among winter wheat genotypes in response to sowing dates and late-season drought stress, and thus, the choice of sowing date and cultivars are important as a management strategy to optimise grain yields in such semi-arid regions [32]. Water stress reduces plant growth and development, leading to hampered flower production and grain filling and thus smaller and fewer grains [33]. A reduction in grain filling occurs due to a reduction in the assimilate partitioning and activities of sucrose and starch synthesis enzymes [20].

Maintenance of the appropriate plant water status during water-deficit and heat stress is essential for wheat growth and yield. The adaptive physiological traits contribute greatly for yield performance under environment stress conditions. The correlations reported among physiological traits and yield made it possible to identify adapted genotypes under stress conditions and to develop and release of genotypes with good agronomic adaptation to stress conditions Chlorophyll content can determine the photosynthetic rate and reflect photosynthetic potential and primary yield of crops [20].

It was observed that grain yield and flag leaf total chlorophyll content (SPAD) value positively and significantly correlated when plants grown under cool rainfed environment (CRf).



Genotypes	2007 / 2008				2008 / 2009			
	Cool environment		Hot environment		Cool environment		Hot environment	
	Rainfed	Supplement irrigation	Rainfed	Supplement irrigation	Rainfed	Supplement irrigation	Rainfed	Supplement irrigation
Akcakale-2000	600	806	310	443	464	493	343	371
Altıntoprak-98	567	776	329	382	512	638	327	403
Amanos-97	619	784	263	376	479	543	305	375
Aydın-93	619	725	274	396	476	529	263	372
Balcalı-2000	590	835	243	322	534	566	353	478
Diyarbakır-81	480	700	202	326	460	526	272	333
Ege-88	551	828	307	340	518	540	298	406
Firat-93	565	905	295	398	483	543	329	394
Fuatbey-2000	548	959	245	309	508	658	272	444
Gediz-75	533	847	299	417	519	597	285	338
Harran-95	594	872	306	405	482	630	297	427
Salihli-92	593	822	305	421	366	543	324	392
Sarıcanak-98	681	841	287	374	542	616	262	374
Sölen-2002	609	876	355	427	491	573	292	344
Tüten-2002	584	908	276	365	552	566	275	384
Mean	582	832	286	380	492	571	300	389
LSD _{0.05}								
Temperature (T)	34.9				88.4			
Irrigation (I)	31.0				9.5			
TxI	43.9				ns			
Genotype (G)	36.1				26.9			
TxG	51.0				38.0			
IxG	51.0				38.0			
TxIxG	2.9				53.8			

 TABLE 2

 Durum wheat grain yield (g m⁻²) under different temperature and irrigation regimes in 2007-08 and 2008-09 growing seasons.




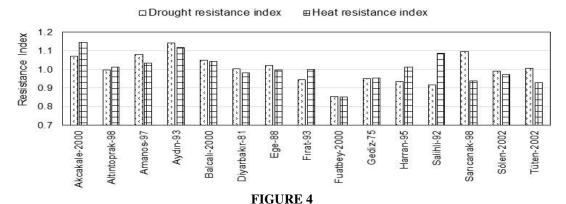
FIGURE 3

Coefficient of correlation between grain yield (GY) and flag leaf traits *, **, significant P<0.05and P<0.01 probability respectively. FLA (flag leaf area); SLW (specific leaf weight); AC (ash content); FLNC (flag leaf nirogen content); SPAD (flaf leaf total chlorophyll); Fo (minimal fluorescence); Fv (fluorescence); Fm (maximal fluorescence); Fv/Fm (maximum potential quantum yield of PSII).

Our results indicated that yield was positively correlated with SLW, when plants grown at cool irrigated environment (CIr) (Fig. 3). Flag leaf area (FLA), was negatively correlated with (SPAD) and flag leaf nitrogen content (FLNC) values while specific leaf weight (SLW) was negatively correlated with ash content (AC). Further, strong positive correlations were observed between AC and Fm, as well as FLNC with the SPAD value (Fig. 3). Concerning warm rain-fed environment (WRf), the yield was negatively correlated with the SPAD value (Fig. 3).

Fresenius Environmental Bullet





Drought and heat resistance induces for grain yield of durum wheats (Over two years mean).

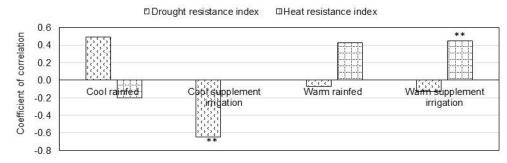


FIGURE 5

Correlation between grain yield and drought and heat resistance indices (Over two years mean). **, significant P<0.01 probability level.

The SLW was also observed positive correlation with SPAD value but Warm-Rf, GY negatively correlated with SPAD, indicating leaves have to be light green color for more grain yield. The data showed that yield was negatively correlated with the FLNC under warm irrigated environment (WIr) condition (Fig. 3). The FLNC had dropped drastically under Warm-Ir, while having negative association with grain yield (r =- 0.539^{**}).Warm-Ir and GY negatively correlated with the FLNC, indicating more nitrogen requirement of the crop than recommended doses.

The reduction in leaf area under drought stress conditions could be considered as an avoidance mechanism which minimizes water losses [34] to avoid the excessive transpiration with low stomatal density [35]. Smaller leaves under drought stress, decrease light absorption capacity and photosynthesis rate, and eventually leading to reduce plant growth and yield [36]. It is noted that the chlorophyll reduction is identified as a drought response mechanism to minimize light absorption by chloroplasts [37]. The sensitivity of chlorophyll pigment with increasing environmental stresses was previously reported [38]. Hozayn et al.[39] reported that the highest values of certain vegetative traits and grain yields when wheat was planted earlier in the growing season. They also reported that the decrease in growth and yield attributed traits might be due to water stress during grain filling stage and decreased wheat yield might be due to the inhibition of photosynthetic efficiency

under water deficit conditions [40]. The decrease of grain yield of wheat by delaying sowing date as a result of exposure plants to high temperature, reduces grain filling periods [41]. The optimum sowing of wheat favored vigorous growth plant growth and stored metabolites in heat prone areas [27, 39]. Under optimum irrigation, no significant correlation was observed between grain yield and other morphological characters but, there was a strong positive correlation between grain yield and other morphological characters under drought stress conditions [42]. Grain yield positively correlated with green leaf area at maturity stage and negatively correlated with the rate of leaf senescence under drought stress conditions [43]. However, Ismail et al. [44] could not find any correlation between heat tolerance and seed weight. Jiang et al. [45] found that a negative correlation between stay-green and yield traits. Leaf chlorophyll content or stay-green was correlated with the efficiency of transpiration, which affects to the enhancement of WUE under drought stress condition [46]. Grain yield had a significant positive relation with leaf area and chlorophyll content and, the correlation between leaf area and chlorophyll content was also positive. Furthermore, the chlorophyll content can simultaneously enhance grain yield, and plants with large leaves and grate chlorophyll content can also produce higher grain yield [33].

The mean values of drought resistance index and heat resistance index (stress tolerance index-



STI) for characterizing drought and heat stress tolerance and adaptation of genotypes to stress conditions are presented in Fig. 4. The genotype Aydın-93 showed the highest resistance indexes (drought resistance index and heat resistance index) followed by Akcakale-2000 and Amanos-97 and considered to be most tolerant genotypes. Drought stresss index (DSI) was negatively and significantly correlated with grain yield under cool supplement irrigation (Fig. 5). Moreover, heat stress index (HSI) was also positively and significantly correlated with grain yield under warm supplement irrigation (Fig. 5). This means, heat stress was more effective to grain yield than drought stress under the warm environment. The higher drought stress index (DRI) indicated that more tolerance wheat genotypes under stress environments and might be used as stress tolerant index (STI) in wheat breeding program. The STI is the significant trait to identify the stress-tolerant for high yielding genotypes [47, 48]. These findings are in full compliance with those of [49 - 62].

CONCLUSION

Wheat plants appeared to suffer yield losses due to deficiency of water and late sowing. Water and heat stress reduced grain yield by inducing negative physiological traits. Further, the cool irrigated environment is most suitable for wheat growth, followed by the environment in cool rain-fed. Balcalı-2000 and Sölen-2002 performed better under water stress and heat stress. Grain yield was strongly correlated with SPAD value in cool environment while, negatively correlated with warm conditions. On the other hand, grain yield was strongly correlated with SLW value in cool environment. Based on the results, chlorophyll fluorescence contribute significantly to yield stability under environments stress. The positive correlations of chlorophyll with grain yield make it possible to evaluate genotypes with high yield stability using these physiological attributes in various environmental conditions. Therefore, the mentioned traits can be used as a selection criterion to identify the environment stress tolerance of wheat genotypes. Finally, our results clearly inferred the fitness of Balcalı-2000 and Sölen-2002 cultivars as potential candidates for producing good yield in the hot and dry climates in Mediterranean conditions.

ACKNOWLEDGEMENTS

This work was supported by grants from Scientific Research Project Center of Cukurova University (ZF2007BAP26), Turkey.

REFERENCES

- Cossani CM, Reynolds MP (2012) Physiological traits for improving heat tolerance in wheat. Plant Physiol. 160(4): 1710-1718.
- [2] Abdipur M, Ramezani HR, Bavei V, Talaee S (2013) Effectiveness of canopy temperature and chlorophyll content measurements at different plant growth stages for screening of drought tolerant wheat genotypes. American-Eurasian J. Agric. Environ. Sci., 13(10): 1325-1338.
- [3] Bernardi M (2011) Understanding user needs for climate services in agriculture. Bulletin, Volume 60(2).
- [4] Singh K., Sharma SN, Sharma Y (2011) Effect of high temperature on yield attributing traits in bread wheat. Bangladesh J. Agril. Res., 36(3): 415-426.
- [5] Rajaram S (2005) Role of conventional plant breeding and biotechnology in future wheat production. Turkish J. Agric. Fores., 29: 105-111.
- [6] Forgone AG (2009) Physiological indicators of drought tolerance of wheat. Biology PhD Program. University of Szeged Faculty of Science and Informatics Department of plant Biology, Szeged.
- [7] Prasad PVV, Staggenborg SA, Ristic Z (2008) Impacts of drought and/or heat stress on physiological, developmental, growth, and yield processes of crop plants. In Response of Crops to Limited Water: Understanding and Modeling Water Stress Effects on Plant Growth Processes; Ahuja, L.H., Saseendran, S.A., Eds.; Advances in Agricultural Systems Modeling Series 1; ASA-CSSA: Madison, WI, USA, pp. 301–355.
- [8] Nachit MM, Monneveux P, Araus JL, Sorrells ME(1998) Relationship of dryland productivity and drought tolerance with some molecular markers for possible MAS in durum (*T. turgidum* L. var. durum) CIHEAM Opt Mediterr. 1: 203-206.
- [9] Kosina P, Reynolds MP, Dixon J, Joshi A (2007) Stakeholder perception of wheat production constraints, capacity building needs and research partnerships in the developing countries. Euphytica, 157: 475-483.
- [10] Snider JL, Oosterhuis DM, Kawakami EM (2010) Genotypic differences in thermotolerance are dependent upon pre-stress capacity for antioxidant protection of the photosynthetic apparatus in *Gossypium hirsutum*. Physiol. Planta. 138: 268-277.
- [11] Carmo-silva AE, Gore MA, Andrade-sanchez P, French AN, Hunsakerd J, Salvucci ME (2012) Decreased CO2availability and inactivation ofRubisco limit photosynthesis in cotton plants under heat and drought stressin the field. Environmental and Experimental Botany 83, 1–11.
- [12] Joshi AK, Chand R, Arun B, Singh RP, Ortiz R (2007) Breeding crops for reduced-tillage

management in the intensive, rice-wheat systems of South Asia. Euphytica, 153(1-2): 135-151.

- [13] Christopher JT, Manschadi AM, Hammer GL, Borrell AK (2008) Staygreen wheat for Australia's changing dry environment. In: Appels, R., Eastwood, R., Lagudah, E., Langridge, P., Mackay, M., McIntyre, L. and Sharp, P. (eds). 11th International wheat genetics symposium 2008, Proc. vol 1. Sydney University Press, Sydney. pp. 119-120.
- [14] Fischer RA, Rees D, Sayre KD (1998) Wheat yield progress associated with higher stomatal conductance and photosynthetic rate, and cooler canopies. Crop Sci., 38:1467-1475.
- [15] Fokar M, Blum A, Nguyen HT (1998) Heat tolerance in spring wheat. II. Grain filling. Euphytica 104: 9-15.
- [16] Rehman A, Habib I, Ahmad N, Hussain M, Khan MA, Farooq J, Ali MA (2009) Screening wheat germplasm for heat tolerance at terminal growth stage. Plant Omics, 2(1): 9-19.
- [17] Cao X, Mondal S, Cheng D (2015) Evaluation of agronomic and physiological traits associated with high temperature stress tolerance in the winter wheat cultivars. Acta Physiol. Plant., 37: 90.
- [18] Manivannan P, Jaleel CA, Kishorekumar A, Sankar B, Somasundaram R, Sridharan R and Panneerselvam R (2007) Changes in antioxidant metabolism of *Vigna unguiculata* L. Walp. by propiconazole under water deficit stress. Colloids Surf B: Biointerf., 57: 69-74.
- [19] Kamara AY, Menkir A, Badu-apraku B, Ibikunle O (2003) The influence of drought stress on growth, yield and yield components of selected maize genotypes. J. Agric. Sci., 141: 43-50.
- [20] Anjum SA, Xie XY, Wang LC, Saleem MF, Man C, Lei W (2011) Morphological, physiological and biochemical responses of plants to drought stress. Afr. J. Agr. Res., 6(9): 2026-2032.
- [21] Chaves MM, Maroco JP, Pereira JS (2003) Understanding plant response to drought- from genes to the whole plant. Funct. Plant Biol., 30: 239-264.
- [22] Hajiboland R (2014) Reactive oxygen species and photosynthesis. In Ahmad, P. (ed). Oxidative Damage to Plants, Antioxidant Networks and Signaling, Academic Press. pp. 1-63.
- [23] AACC. (2000) Approved methods of the American Association of Cereal Chemists, 10th edn. American Association of Cereal Chemists, St. Paul, MN, USA.
- [24] Fisher RA (1935) The Design of Experiments. Oliver & Boyd, Edinburgh.
- [25] Subedi KD, Ma BL, Xue AG (2007) Planting Date and Nitrogen Effects on Grain Yield and Protein Content of Spring Wheat. Crop Sci, 47:

36-44.

[26] Balla K., Rakszegi M, Li ZG, Bekes F, Bencze S, Veisz O (2011) Quality of winter wheat in relation to heat and drought shock after anthesis. Czech J. Food Sci., 29: 117-128.

Fresenius Environmental Bullet

- [27] Hamam KA, Khaled AGA (2009) Stability of wheat genotypes under different environments and their evaluation under sowing dates and nitrogen fertilizer levels. Aust. J. Basic Applied Sci., 3: 206-217.
- [28] Osborne SL, Schepers JS, Francis DD, Schlemmer MR (2002) Use of spectral radiance to estimate in season biopmass and grain yield in nitrogen and water stressed crop. Crop Sci., 42: 165-171.
- [29] Saleh SH (2011) Performance, correlation and path coefficient analysis for grain yield and its related traits in diallel crosses of bread wheat under normal irrigation and drought conditions. World J. Agric. Sci., 7: 270-279.
- [30] Rajala A, Hakala K, Makela P, Muurinen S, Peltonen-sainio P (2009) Spring wheat response to timing of water deficit through sink and grain filling capacity. Field Crops Res., 114: 263-271.
- [31] Calderini DF, Reynolds MP (2000) Changes in grain weight as a consequence of de-graining treatments at pre- and post-anthesis in synthetic hexaploid lines of wheat (*Triticum durum_T. tauschii*). Aust. J. Plant Physiol., 27: 183-191.
- [32] Turner NC (2004) Agronomic options for improving rainfall-use efficiency of crops in dryland farming systems. J. Exp. Bot., 55: 2413-2425.
- [33] Yeganehpoor F, Salmasi SZ, Kolvanagh JS, Golezani KG, Dastborhan S (2016) Changes in growth, chlorophyll content and grain yield of Coriander (*Coriandrum sativum* L.) in response to water stress, chemical and biological fertilizers and salicylic acid. Intl. J. Adv. Biol. Biomed. Res., 5(1): 228-236.
- [34] Rodriguez P, Torrecillas A, Morales MA, Ortuno MF, Blanco MJ (2005) Effects of NaCl salinity and water stress on growth and leaf water relations of Asteriscus maritimus plants. Environ. Exp. Bot., 53(2): 113-123.
- [35] Parsons LR (1982) Plant responses to water stress. In: Breeding plants for less favorable environments. Christiansen, M.N. and Lewis, C.F. (eds). John Wiley and Sons, New York, USA. pp. 175-192.
- [36] Ozturk A, Unlukara A., Ipek A, Gurbuz B (2004) Effects of salt stress and water deficit on plant growth and essential oil content of lemon balm (*Melissa officinalis* L.). Pak. J. Bot., 36(4): 787-792.
- [37] Pastenes C, Pimentel P, Lill OJ (2005) Leaf movements and photoinhibition in relation to water stress in fieldgrown beans. J. Exp. Bot., 56: 425-433.
- [38] Guerfel M, Baccouri O, Boujnah D, Chaibi W,



Zarrouk M (2009) Impacts of water stress on gas exchange, water relations, chlorophyll content and leaf structure in the two main Tunisian olive (*Olea europaea* L.) cultivars. Sci. Hort., 119(3): 257-263.

- [39] Hozayn M, Abd el-monem AA (2010) Alleviation of the potential impact of climate change on wheat productivity using arginine under irrigated Egyptian agriculture. Economics of drought and drought preparedness in climate change context, Options Mediterraneans, A. No. 95.
- [40] Zeidan EM, Bassiouny AH, Waly AA (2009) Effect of irrigation intervals, nitrogen and organic fertilization on yield, yield attributes and crude protein content of some wheat cultivars under newly reclaimed saline soil conditions. Proc. of the 4th Conf. on Recent Technol. in Agric. November 3-5, 2009, Cairo, Giza, Egypt. pp: 298-307.
- [41] Mostafa HAM, Hassanein RA, Khalil SI, Elkhawas SA, El-bassiouny HMS, El-monem AA (2009) Effect of arginine or putrescine on growth, yield and yield components of late sowing wheat. J. Applied Sci. Res., 6: 177-183.
- [42] Nouri-ganbalani A, Nouri-ganbalani G, Hassanpanah D (2009) Effects of drought stress condition on the yield and yield components of advanced wheat genotypes in Ardabil. Iranian J. Food Agric. Environ. 7: 228-234.
- [43] Borrel AK, Tao YZ, McIntyre CL (2000) Physiological basis, QTL and MAS of staygreen drought resistance trait in grain sorghum. In: Ribaut, J.M., Polard, D. (eds). Molecular approaches for the genetic improvement of cereals for stable production in water limited environments. A strategic planning workshop. CIMMYT, EI Batan, Mexico. pp. 142-146.
- [44] Ismail AM, Hall AE, Ehlers JD (2000) Delayed leaf senescence and heat tolerance traits mainly are independently expressed in cowpea. Crop Sci., 40: 1049-1055.
- [45] Jiang GH, He CG, Xu CG, Li XH, Zhang Q (2004) The genetic basis of staygreen in rice analyzed in a population of doubled haploid lines derived from an *indica* by *japonica* cross. Theor. Appl. Genet., 108: 688-698.
- [46] Reynolds MP, Trethowan RM (2007) Physiological interventions in breeding for adaptation to abiotic stress. In: Spiertz, J.H.J. (ed). Scale and complexity in plant systems research, geneplant-crop relations. Springer, Dordrecht, the Netherlands. pp. 129-146.
- [47] Kharrazi MAS, Rad MRN (2011) Evaluation of sorghum genotypes (Sorghum bicolor L. Moench) under drought stress conditions using some stress tolerance indices. Afr. J. Biotech., 10: 13086-13089.
- [48] Sanjari AGH (2000) Evaluation of yiels stability and source of drought tolerant in wheat cultivars

and lines in semi-arid of country Proc. Conf. Fiveth Congress of agronomy science and plant breeding.Kraj. p.165.

- [49] Abd el-wahed MH, EL Sabagh A, Zayed A, Sanussi A, Saneoka H, Barutçular C, (2015) Improving yield and water productivity of maize grown under deficit-irrigated in dry area conditions. Azarian Journal of Agriculture, 2, 123-132.
- [50] Al-Ashkar IM, Zaazaa EI, EL Sabagh A, Barutçular C (2016) Physio-biochemical and molecular characterization for drought tolerance in rice genotypes at early seedling stage. Journal of Experimental Biology and Agricultural Sciences, 4, 675-687.
- [51] Barutcular C, Dizlek H, EL- Sabagh A, Sahin T, EL- Sabagh M, Islam MS (2016a) Nutritional quality of maize in response to drought stress during grain-filling stages in Mediterranean climate condition. Journal of Experimental Biology and Agricultural Sciences 4: 644-652.
- [52] Barutcular C, Yıldırım M, Koç M, Akıncı C, Toptaş I, Albayrak O, Tanrıkulu A, EL Sabagh A (2016b) Evaluation of SPAD chlorophyll in spring wheat genotypes under different environments. Fresen. Environ. Bull. 25:1258-1266.
- [53] Barutcular C,Yıldırım M, Koç M, Akıncı C,Tanrıkulu A, EL Sabagh A, Saneoka H,Ueda A,Islam MS, Toptas I, Albayrak O, Tanrikulu A (2016c) Quality traits performance of bread wheat genotypes under drought and heat stress conditions. Fresen. Environ. Bull., 25(12a), 6159-6165.
- [54] Barutcular C, EL Sabagh A, Konuskan O, Saneoka H (2016d) evaluation of maize hybrids to terminal drought stress tolerance by defining drought indices Journal of Experimental Biology and Agricultural Sciences 4:610-616.
- [55] EL Sabagh A, Barutçular C, Saneoka H (2015) Assessment of Drought Tolerance Maize Hybrids at Grain Growth Stage in Mediterranean Area. International Journal of Biological, Biomolecular, Agricultural, Food and Biotechnological Engineering 9: 962-965.
- [56] EL Sabagh A, Barutçular C, Islam MS (2017a) Relationships between stomatal conductance and yield under deficit irrigation in maize (*Zea* mays L.). Journal of Experimental Biology and Agricultural Sciences 5:15-21. DOI 10.18006/2017.5 (1).014.021.
- [57] EL Sabagh A, Abdelaal Kh AA, Barutçular C (2017b) Impact of plant originated antioxidants supplementation on growth, yield and quality traits of canola plants (*Brassica napus* L.) in north nile delta under different irrigation conditions. Journal of Experimental Biology and Agricultural Sciences, 5. (In press)
- [58] Hassan HM, Arafat EFA, EL Sabagh A (2016) Genetic Studies on Agro-Morphological Traits in Rice (*Oryza sativa* L.) under Water Stress



Conditions. Journal of Agricultural Biotechnology, 01(02), 76-84.

- [59] Majid MA, Saiful MS, EL Sabagh A, Hasan MK, Barutcular C, Ratnasekera D,Islam MS.20017. Evaluation of growth and yield traits in corn under irrigation regimes in sub-tropical climate. Journal of Experimental Biology and Agricultural Sciences, 5. (In press)
- [60] Rashwan E, Mousa A, EL Sabagh A, Barutçular C (2016) Yield and Quality Traits of Some Flax Cultivars as Influenced by Different Irrigation Intervals. Journal of Agricultural Science, 8:226-240.
- [61] EL-Shawy EE, EL Sabagh A, Mansour M, Barutcular C (2017) A comparative study for drought tolerance and yield stability in different genotypes of barley (*Hordeum vulgare* L.). Journal of Experimental Biology and Agricultural Sciences, 5: (In press)

Received:15.03.2017Accepted:18.05.2017

CORRESPONDING AUTHOR

Celaleddin Barutcular

Department of Field Crops, Faculty of Agriculture, Cukurova University, Turkey

E-mail: cebar@cu.edu.tr